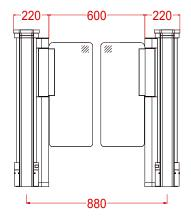
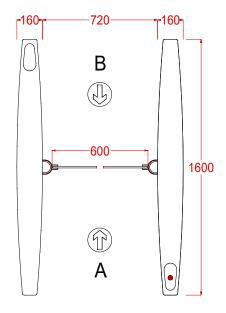
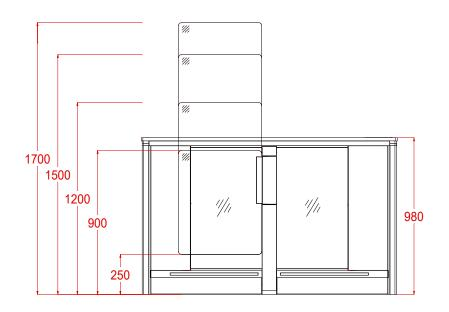
PG300 Dimensions







OBSTICAL		
Standard obstical = 900mm high plexiglass		
OPTIONS		
Plexiglas heights	8mm toughened glass heights	
1200mm	1200mm	
1500mm *	1500mm *	
	1700mm *	
* Not suitable with surface mount plinth		

Standard Card Reader Location

Gate Controller Location (TD)

WORK BY OTHERS

- Bolting the units to the floor.
- Electrical supply.
- Cabling between lanes, link cable supplied by ESP Cabling to any external peripherals.
- Integration of any accessories.

DATE	21/01/17
DRAWN	A Brown
CHECKED	
APPROVED	
SCALE	

PART NAME PG300 Dimensions

1 of 50 SHEET DWG B SIZE DRAWING No. REV PG300-000-001 0

